



# Aesthetics and Landscape Master Plan



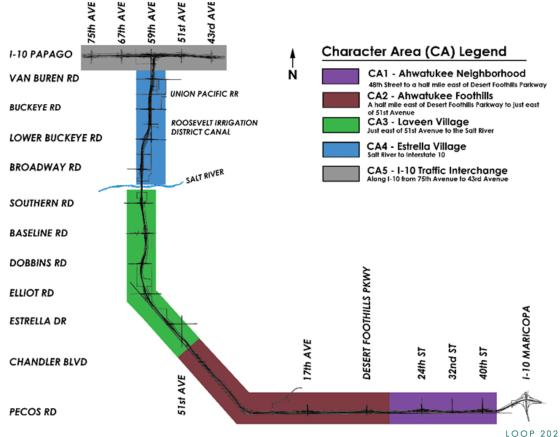
# **Key Project Component**

- Freeway aesthetics and landscape designs
  - Critical part of the user experience
  - Important part of providing quality freeways for today and for future generations
- South Mountain Freeway Aesthetics and Landscape Master Plan
  - Incorporates design concepts from ADOT's Landscape Architecture and Aesthetics Design Concept Report
    - Design concepts developed in collaboration with Frank Lloyd Wright Foundation and Cosanti Foundation



# **Context Sensitive Landscape Design**

 Five different character areas define the plants and trees, ground treatment, irrigation, etc., for each area



South Mountai

# Character Area 1 – Ahwatukee Neighborhood

- Landscape design to blend with existing themes of adjacent I-10 / Loop 202 (Santan Freeway) interchange and residential areas
  - Includes large cacti and groves of trees to enhance the transition between the freeway and local streets
  - Incorporates colorful desert plants and coral colored granite mulch









#### Character Area 2 – Ahwatukee Foothills

 Landscape design to include a combination of native salvaged plants from CA 1 and CA 2 and new plant materials







# Character Area 3 – Laveen Village

 Landscape design to include green and colorful plants and brown granite mulch









# Character Area 4 – Estrella Village

 Landscape design to include bold shapes, brilliant colored plants and gold colored granite mulch









# Character Area 5 – I-10 Traffic Interchange

 Landscape design to blend the new with the existing theme of I-10 and include gold colored granite mulch

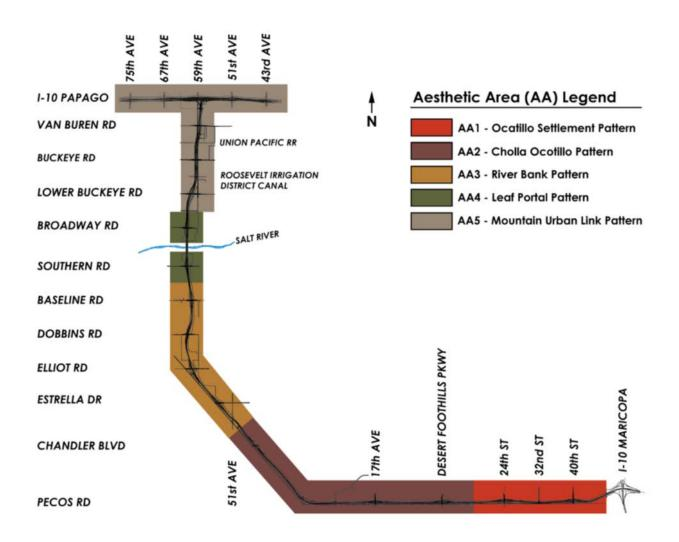








# **Five Unique Aesthetic Areas**

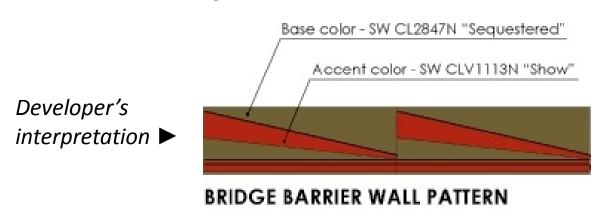




### Aesthetic Area 1 – Ocatillo Settlement Pattern

 Late 1920s: Wisconsin architect Frank Lloyd Wright invited to design San Marcos in the Desert luxury resort at the base of the South Mountains

 Used simple materials to celebrate the spare geometric forms of desert landscape and the crisp geometry of the vegetation





Inspiration



#### Aesthetic Area 2 – Cholla Ocotillo Pattern

- Design principles representing the simple shapes and forms found on native Cholla and Ocotillo Cactus are adapted for this concept
  - Representative of the vegetation found in the South Mountain Range

Base color - SW CL2847N "Sequestered"

Accent color - SW 6265R "Mayan Brick"

#### BRIDGE BARRIER WALL PATTERN

▲ Developer's interpretation



Inspiration



#### Aesthetic Area 3 – River Bank Pattern

- Context from which this pattern emerged:
  - The plasticity of earth as formwork facilitated curving linear shapes and decorative elements integral to the structures
  - Water over rock through time yields mountains, rivers, and valleys of sand, silt and soil



**▲** Developer's interpretation

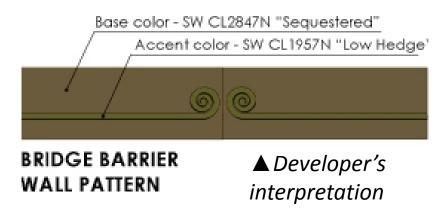


*Inspiration* 



#### Aesthetic Area 4 – Leaf Portal Pattern

- A leaf pattern suggesting the agricultural heritage of the Laveen area
- Imagery suggesting land use will change through time behind these walls
  - Circular shapes represent portals into the future or out of the past





Inspiration



### **Aesthetic Area 5 – Mountain Urban Link Pattern**

- Incorporates elements explored in other aesthetic areas into two interlocking 'L' shapes
  - Inspired by the work of both Wright and Paulo Soleri\*
  - Can suggest geometries of the freeway structures, the connection of the city to the environment, the interlocking spiral of petroglyphs in the area, etc.



▲ Developer's interpretation



Inspiration



<sup>\*</sup>Architect, urban designer, artist and founder of Arcosanti

#### **Questions and Comments**

- Direct your questions to a Project team member
- Share your input with the Project team:
  - Share your comments with Project representatives at the Landscape and Aesthetics station and/or
  - Submit your input on the comment form and return it to the sign-in table

We appreciate your input!

