MODULE 6: CONSTRUCTION CLOSEOUT AND MAINTENANCE



Presented by:

Philip Schaffer Project Resource Office



PROJECT DELIVERY ACADEMY MODULE 6: CONSTRUCTION CLOSEOUT AND MAINTENANCE

Topics:



- Record Drawings (PKA As-Builts)
- ROAD Portal





MODULE 6: CONSTRUCTION CLOSEOUT AND MAINTENANCE

Record Drawings

Are a full set of As-Bid engineering plans that show all of the field changes that occurred during construction.





PROJECT DELIVERY ACADEMY Record Drawings



"We're not that well organized, but we know where everybody is."





DISORGANIZED!



Record Drawings

Created a web page to pull all of the record drawing resources to one location.

Record Drawing Guidelines

Frequently Asked Questions

- · What are Record Drawings?
- · Why do we need them?
- · Where can I find Record Drawings for a particular project?
- How do I prepare Record Drawings for ADOT?
- How do I submit Record Drawings to ADOT?
- What is a PDF/A and how do I prepare PDF/A's for submittal to ADOT?
- . What is a "Quantlist" and why is there no more Quantlist for Field Red-Lines?

Common Mistakes in Preparing Record Drawings

In an effort to streamline the submittal and review of record drawings, below are the common mistakes we are seeing when record drawings are submitted to the Project Resource Office (PRO). Please <u>contact</u> our office if there are any questions or you are unsure about something.

- Quality of the final submittal
- · Submittal not a PDF/A document
- · Submittal not being reviewed by the RE (Construction Administrator)
- · Projects with guardrail and barrier summary sheets
- · Submittals that have a SWPPP sheet

Updates will be posted whenever they become available. It is your responsibility to check back to make sure you have the current file.

All Record Drawings must now be submitted in PDF/A format to Record Drawings.

- Record Drawing Project Submittal Form Revised June 2019.
- Record Drawing Guidelines Revised June 2019
- Record Drawing Example Plan Set Revised April 2019
- Record Drawing Process Flowchart
- Record Drawing Project Submittal Form Revised June 2019
- Instructions for Record Drawing Project Submittal Form in Docusign
- Record Drawing Preparation Estimate
- Repository of Online Archived Documents (ROAD)
- Instructions on using the ROAD portal

<u>Additional Resources</u>

· Certification Acceptance (CA) Agency Record Drawing Documentation Form



Record Drawings

Located on the Project Resource Office Internet web site at:

www.azdot.gov/business/ManagementServices/ProjectResourceOffice/record-drawing-guidelines

Project Management Services

Project Resource Office



Overall, the Project Resource Office (PRO) is cooperatively responsible for information management regarding the program's scheduling, resources and budget. This section coordinates with project teams to create critical path schedules for programmed projects. PRO collects, updates and reports on project data and scheduling information (e.g., advertisement dates, project cost, milestone dates, etc.). It is this section's job to monitor project scope and budget changes and to schedule data. Its responsibility to report to management teams the status of projects is essential to proper planning and maintenance of projects in predesign, design and construction phases.

Contact Us

ADOT Engineering Building 205 S. 17th Ave. Phoenix, AZ 85007 Phone: 602.712.7015



PROJECT DELIVERY ACADEMY Record Drawings

How are Record Drawings submitted?

•Record Drawings can be submitted several different ways.

ADOT ShareFile - Consultant FTP - Email

NOTE: Record Drawings must be submitted as a complete set of Record Drawings. We <u>do not</u> accept partial record drawing submittals.

RecordDrawings@azdot.gov

(We no longer require CD's and a hard copy of the plans!)



Project Info Check List RE Signature

RECORD DRAWING PROJECT SUBMITTAL FORM ARIZONA DEPARTMENT OF TRANSPORTATION Project Resource Office

This Record Drawing Project Submittal Form must be completed and submitted with all projects as part of the record drawings submittal process to ADOT.

Record Drawings shall be submitted electronically to: <u>RecordDrawings@azdot.gov</u>

SUBMITTAL DATE:

PROJECT NUMBER: TRACS NUMBER:

ROUTE: ____ COUNTY: ____ MILEPOST: ____

PROJECT DESCRIPTION:____

BELOW IS A CHECKLIST OF ITEMS THAT NEED TO BE ADDRESSED AS PART OF THE RECORD DRAWING SUBMITTAL PROCESS

□ Are the Record Drawings being submitted as PDF/A?
 □ Were there any Addendums on this project?

□ Yes, the addendums are included in the Record Drawings.

☐ Are all of the field red-lines shown on the plans, clouded and shown in red?

☐ Were there any Change Orders or Supplemental Agreements on this project that changed the plans?

□ No.
□ Yes, please list the Change Order(s) and sheet number (i.e. CO-4, sht. 25 of 185):

Are the Change Orders identified and the Change Order number shown at the top right of the drawing in red, and the Change Order identified on the drawing by clouding and a triangle number?

☐ Has all of the information that the Contractor is required to provide been shown in red on the record drawings?

(i.e. record drawing information for electrical items, pull box locations, etc.)

☐ Is the information in the "record drawing block" on the face sheet completed and show in red?

Is the information in the "record drawing block" on the face sheet completed and show in red!

Are the Construction Administrator's name and date and the Record Drawing Designer's name and date shown

☐ Are the Construction Administrator and Record Drawing Designer designated as a PE?

☐ Do all of the drawings have the PE stamp and signature?

☐ Are the Record Drawing page numbers and dates shown on each sheet in red?

 \Box Is the file size of each PDF/A file below ≤ 100 MB?

☐ Is the PDF/A file unlocked and not password protected?

☐ Are the file names correct? (i.e. H123401C_vol1(pgslto184of184)RecDwgs.pdf)

RECORD DRAWING CERTIFICATION

Registered Professional Engineer

Rev. 8/2017

I HEARBY CERTIFY THAT THESE RECORD DRAWINGS WERE MADE UNDER MY SUPERVISION OR AS NOTED AND ARE CORRECT TO THE BEST OF MY KNOWLEDGE AND BELIEF.

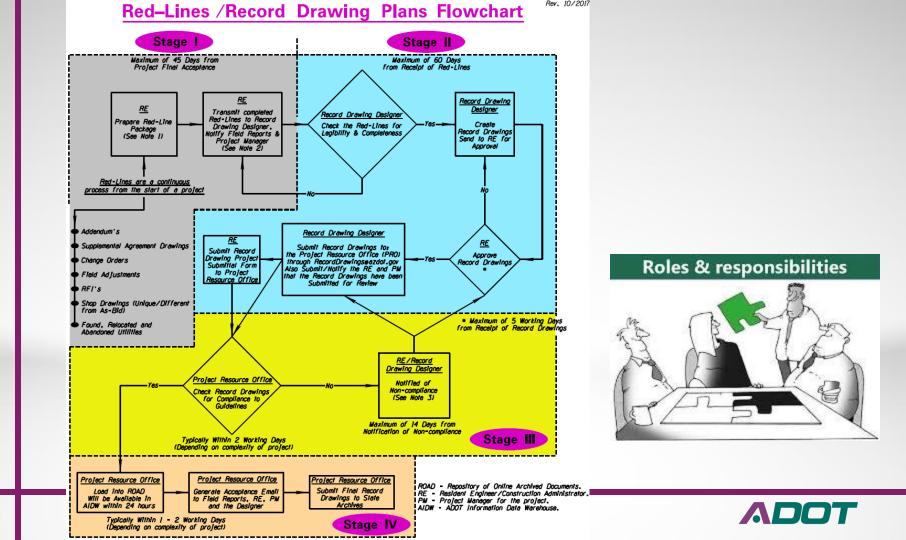
Construction Administrator (RE) Registration Number (Signature Required)

nber

Expiration Date

Record Drawing
Project Submittal
Form





PROJECT DELIVERY ACADEMY Record Drawings

Questions on Record Drawings?

Contact Info: <u>RecordDrawings@azdot.gov</u>



MODULE 6: CONSTRUCTION CLOSEOUT AND MAINTENANCE

- Record Drawings
- ROAD Portal



PROJECT DELIVERY ACADEMY ROAD Portal



Repository of Online Archived Documents

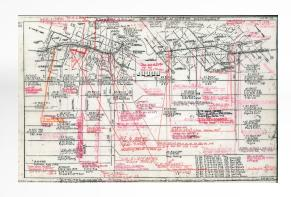


PROJECT DELIVERY ACADEMY ROAD Portal

~ 9,500+ project files

~ The number of files in Engineering Records was exceeding our storage capabilities

~ ADOT started receiving plans as PDF documents








PROJECT DELIVERY ACADEMY ROAD Portal

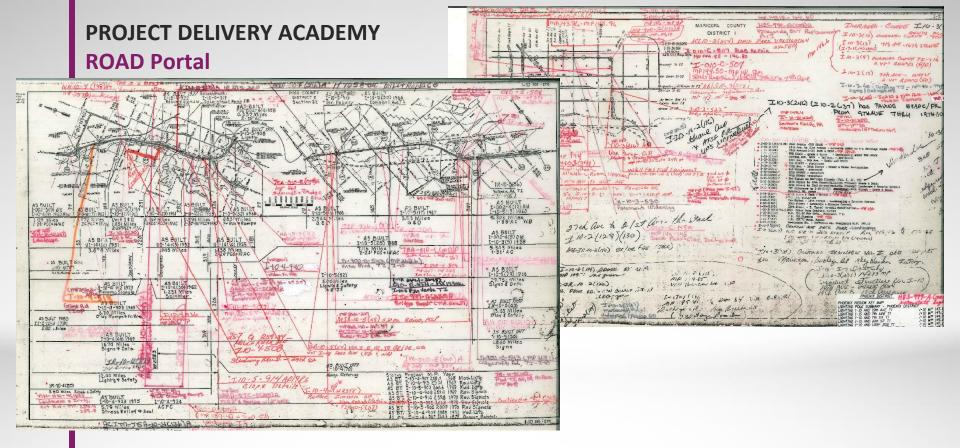
~ All of the project files in Engineering Records were scanned to PDF

~ The scanned documents were uploaded to the ROAD portal and made available to everyone

~ During our QC process we are finding that around 10% of the files either were not scanned or were not uploaded (we are working to get these uploaded)

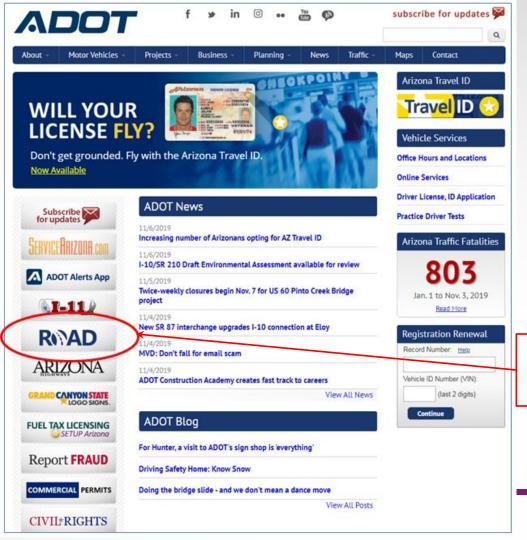






Strip Maps from Engineering Records (I-10 Phoenix)





Link to the ROAD portal

Located on the main ADOT web page: www.azdot.gov



PROJECT DELIVERY ACADEMY **ROAD Portal**



Repository of Online Archived Documents

https://road.azdot.gov/



PROJECT DELIVERY ACADEMY ROAD Portal

Questions on the ROAD Portal?

Contact Info: RecordDrawings@azdot.gov

Presented by:

Philip Schaffer

Transportation Engineering

Specialist

Project Resource Office

205 S 17th Avenue

Phoenix, AZ 85007

602-712-6845

PSchaffer@azdot.gov

